



5211-BB-03F

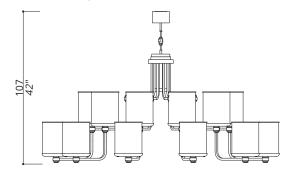
20 LIGHTS TYPE E14 MAX 42W

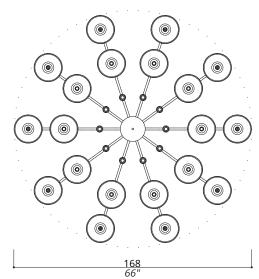
Brass framings for shades

FINISH Structure, connection box and details in F_10 (Natural Brass)

SHADE DIMENSIONS cm. Ø 19 x H.22

SHADE FABRIC TS_03 (thin ivory wave)





NOTES







5211-BB-03

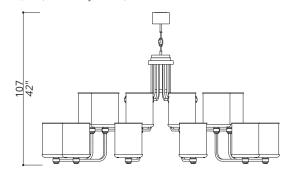
20 LIGHTS TYPE E14 MAX 42W

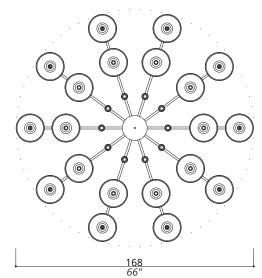
Gold trimmings for shades

FINISH Structure, connection box and details in F_10 (Natural Brass)

SHADE DIMENSIONS cm. Ø 19 x H.22

SHADE FABRIC TS_03 (thin ivory wave)





NOTES





5212-BB-03F

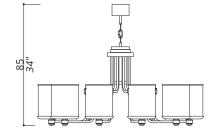
10 LIGHTS TYPE E14 MAX 42W

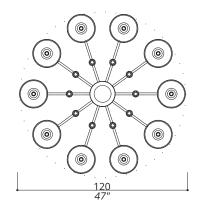
Brass framings for shades

FINISH Structure, connection box and details in F_10 (Natural Brass)

SHADE DIMENSIONS cm. Ø 19 x H.22

SHADE FABRIC TS_03 (thin ivory wave)





NOTES





5212-BB-03

10 LIGHTS TYPE E14 MAX 42W

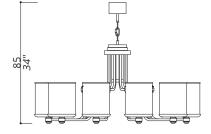
Gold trimmings for shades

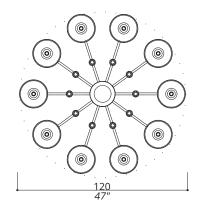
FINISH Structure, connection box and details in F_10 (Natural Brass))

SHADE DIMENSIONS cm. Ø 19 x H.22

SHADE FABRIC TS_03 (thin ivory wave); trimmings







NOTES





5213-BB-03

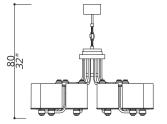
10 LIGHTS TYPE E14 MAX 42W

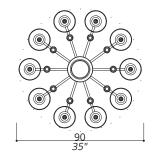
Gold trimmings for shades

FINISH Structure, connection box and details in F_10 (Natural Brass)

SHADE DIMENSIONS cm. Ø 15 x H.18

SHADE FABRIC TS_03 (thin ivory wave); trimmings





NOTES