

FLAIRE COLLECTION Chandelier



411-BB-22

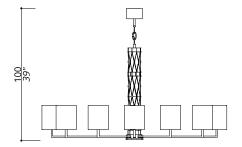
12 LIGHT TYPE E14 MAX 42W

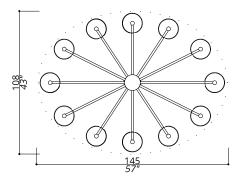
Oval shaped; central structure composition of solid brass elements. 50 centimetres of chain included.

FINISH Structure in F_13 (burnished brass finish); connection box and details in F 10 (natural brass).

shade dimensions cm. Ø15 x H.18

SHADE FABRIC TS22 (ivory trevira wave)





NOTES



FLAIRE COLLECTION Chandelier



413-BB-22

12 LIGHT TYPE E14 MAX 42W

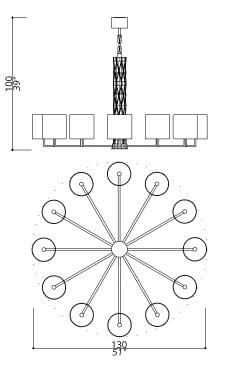
Round shaped; central structure composition of solid brass elements. 50 centimetres of chain included.

FINISH

Structure in F_13 (burnished brass finish); connection box and details in F_10 (natural brass).

shade dimensions cm. ø15 x H.18

SHADE FABRIC TS22 (ivory trevira wave)



NOTES



FLAIR COLLECTION Chandelier



414-BB-24

24 LIGHT TYPE E14 MAX 42W

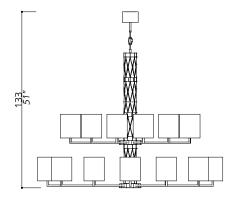
Oval shaped; central structure composition of solid brass elements. 50 centimetres of chain included.

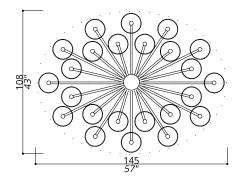
FINISH

Structure in F_13 (burnished brass finish); connection box and details in F_10 (natural brass)

SHADE DIMENSIONS cm. Ø 15 x H.18

SHADE FABRIC TS24 (gold trevira wave)





NOTES



FLAIR COLLECTION Chandelier



415-BB-22

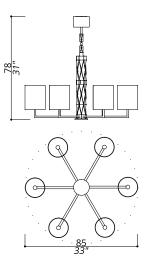
6 LIGHT TYPE E14 MAX 42W

Round shaped; central structure composition of solid brass elements. 50 centimetres of chain included.

FINISH Structure in F_13 (burnished brass finish); connection box and details in F_10 (natural brass)

SHADE DIMENSIONS cm. Ø 15 x H.18

SHADE FABRIC TS22 (ivory trevira wave)



NOTES



FLAIR COLLECTION Chandelier



416-BB-22

9 LIGHT TYPE E14 MAX 42W

Round shaped; central structure composition of solid brass elements. 50 centimetres of chain included.

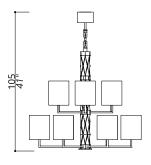
FINISH

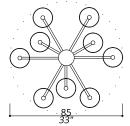
Structure in F_13 (burnished brass finish); connection box and details in F_10 (natural brass)

SHADE DIMENSIONS cm. Ø 15 x H.18

SHADE FABRIC TS22 (ivory trevira wave)







NOTES



FLAIRE COLLECTION Chandelier



418-BB-22

18 LIGHT TYPE E14 MAX 42W

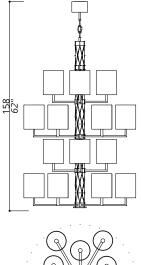
Round shaped; central structure composition of solid brass elements. 50 centimetres of chain included.

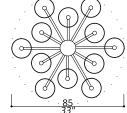
FINISH

Structure in F_13 (burnished brass finish); connection box and details in F_10 (natural brass).

SHADE DIMENSIONS cm. Ø 15 x H.18

SHADE FABRIC TS22 (ivory trevira wave)





NOTES

